SHC48

BL Wall



SHC48 recessed wall lights are built to blend seamlessly into the landscape, and ideal for stairway and pathway lighting. Available in 2000K, 3000K or 6000K CCT options. The unit is durably constructed with a die-cast aluminum body and front plate while the stainless steel mounting sleeve allows uniform and fast installations. Low profile and efficient, these luminaires are IP65 outdoor rated.

Up to 25 lm/unit

120-240VAC Input

CLIENT	
PROJECT NAME	
LOCATION	
DATE	

Product Detail















ϵ	R

	Lighting	LED	SMD 3030
		Power	3W
		Average Life	50,000 Hours
	Electrical	Controls	Dali, PWM, Triac, 1-10V
		Input Voltage	120-240VAC
		Operating Current (MA)	48
	Mechanical	Housing Construction	Dark Gray Powder Coated Aluminum
		Front Cover	Dark Gray Powder Coated Aluminum
		Mounting Sleeve	Stainless Steel
		Power Cable	3-Core 18AWG, Length = 1.6FT (0.5m)
	Environmental	Ingress Protection	IP65
		Certifications	ETL, CE, RoHS Compliant
		Impact Protection	IK10
		Operating Temperature	-4°F to 104°F (-20°C to 40°C)

Performance

Power	W/unit	3		
ССТ	ССТ	2000K	3000K	6000K
Lumens	Im/unit	20	22	25
Efficacy	Im/W	7	7	8
CRI	CRI	70	80	70

Ordering



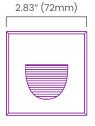
BL LIGHTING ILLUMINATE EVERYTHING

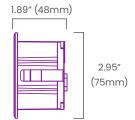




Dimensions

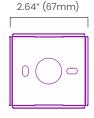
SHC48

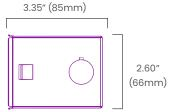




Recessed Mounting Sleeve




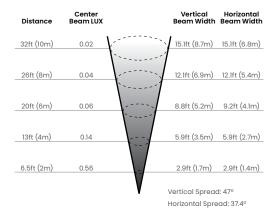




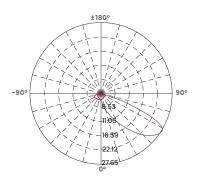
Photometric Details

Illuminance





Light Distribution



ILLUMINATE EVERYTHING

