#### Outdoor Recessed Wall Light 4W, 120-240VAC Input

# **BL Wall SG100**



BL Wall SG100 recessed wall lights are built to blend seamlessly into the landscape, and ideal for stairway and pathway lighting. Available in 3000K or 6000K CCT options. The unit is durably constructed with a stainless steel front plate, die-cast aluminum body and ABS mounting sleeve, which allows for uniform and fast installations. Low profile and efficient, these luminaires are IP65 outdoor rated.

Up to 50 lm/unit

120-240VAC Input

CLIENT	
PROJECT NAME	
LOCATION	
DATE	

## **Product Detail**















(	$\epsilon$
•	•

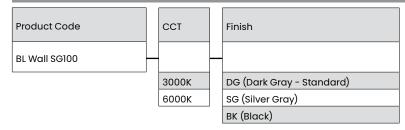


	Light Source	16 x 0.2W LED
Lighting	Power	4W
	Average Life	50,000 Hours
Electrical	Controls	Dali, PWM, Triac, 1-10V
	Input Voltage	120-240VAC
	Operating Current (MA)	58
Mechanical	Housing Construction	Dark Gray Powder Coated Aluminum
	Front Cover	Hard chromeplated Stainless steel 316
	Mounting Sleeve	PC/ABS Alloys
	Power Cable	3-Core 18AWG, Length = 1.6FT (0.5m)
Environmental	Ingress Protection	IP65
	Certifications	ETL, CE, RoHS Compliant
	Impact Protection	IK09
	Operating Temperature	-4°F to 104°F (-20°C to 40°C)

## Performance

Power	W/unit	4	
ССТ	ССТ	3000K	6000K
Lumens	Im/unit	45	50
Efficacy	lm/W	11	13
CRI	CRI	80	70

## Ordering



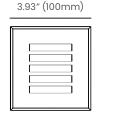
**BL LIGHTING** ILLUMINATE EVERYTHING

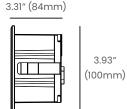




## **Dimensions**

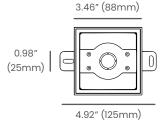
#### SG100

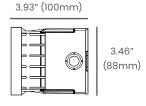




#### **Recessed Mounting Sleeve**




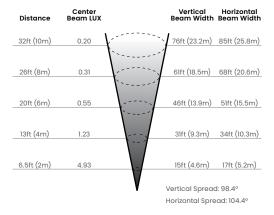




## **Photometric Details**

## Illuminance





## **Light Distribution**

