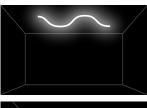


# Accessories

## NV25 MKCCP

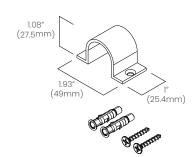
Mounting Clip Kit

#### INSTALLATION LAYOUT





#### DIMENSIONS



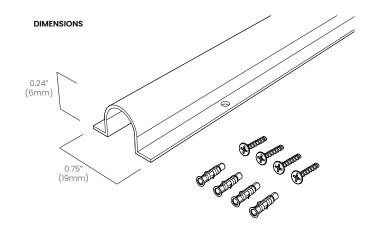
COMPONENTS	QTY
Clear Surface Mounting Clip	1
Screw	2
Wall Anchor	2

# NV25 MKCCH

Ceiling Mounting Channel Kit

#### INSTALLATION LAYOUT





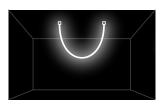
COMPONENTS	QTY
Clear Ceiling Mounting Channel	1
Screw	4
Wall Anchor	4

Note: Each set of accsseory can be used to install N360 25 light with a length of up to 19.7" (500mm).

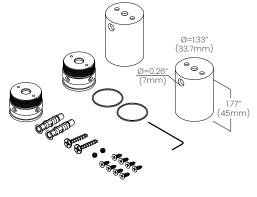
# NV25 MKDE

Mounting Kit Double Ended

#### INSTALLATION LAYOUT



#### DIMENSIONS



COMPONENTS	QTY
Hanger	2
Socket	2
O-ring	2
Screw	2
Wall Anchor	2
Flat-head Screw	8
Socket Set Screw	2
Allen Key	1

# **BL LIGHTING**

ILLUMINATE EVERYTHING

111 - 8838 Heather St. Vancouver, BC. Canada. V6P 3S8 P: 1-604-874-4405 E: info@bllighting.com Copyright © BL INNOVATIVE LIGHTING. All Rights Reserved.

Solid State Lighting is sensitive to power fluctuations. Surge protection is highly recommended for all LED lighting products and should be on a dedicated circuit to protect against premature failure. Lack of surge protection may void your warranty.

Designed & Assembled in North America.

Specifications subject to change without notice. Please refer to our website at bllighting.com for current technical data.



# **BL Neonview ACCESSORIES**

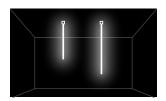
N360 25

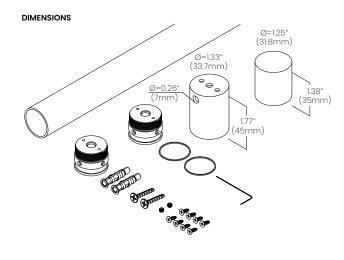


### **NV25 MKSE**

Mounting Kit Single Ended

### INSTALLATION LAYOUT





COMPONENTS	QT
Clear Acrylic Tube	1
Hanger	1
Endcap	1
Socket	2
O-ring	2
Screw	2
Wall Anchor	2
Flat-head Screw	8
Socket Set Screw	2
Allen Key	1

